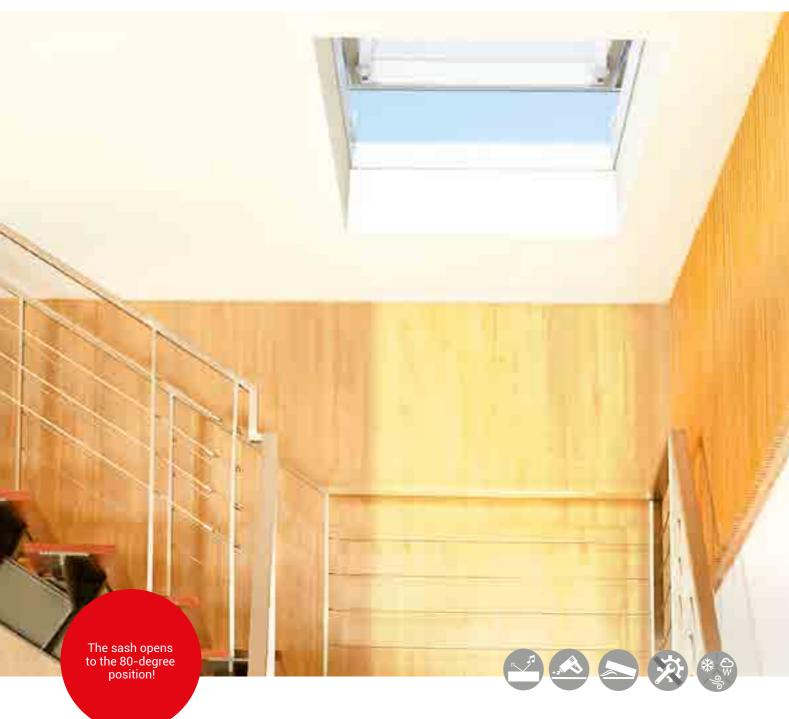
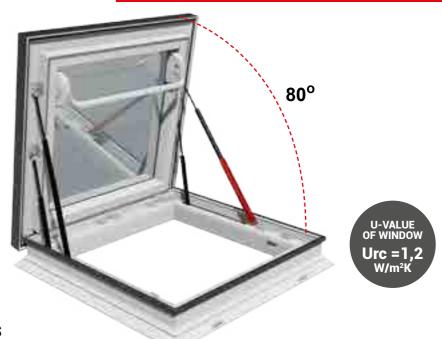
# **Openable window**

PGM A1 is opened using an ergonomic handle. The window allows ventilation of the room, free access to the roof and safe evacuation. The wing thanks to the actuators stops in three practical positions, the largest of which is up to 80 degrees!





# PGM A1 MANUAL OPENING



## **PARAMETERS**

### Glazing type


U-value of glazing	Ug = 1,0 W/m²K double glazed				
glazing unit					
gas	argon				
laminated inner pane	<b>√</b>				
external toughened pane	<b>√</b>				
low-emission coat	<b>√</b>				
warm spacer	<b>/</b>				



## Profile:

roof pitch	2-15°
available in non-standard sizes	<b>√</b>
weather conditions resistant	<b>✓</b>
maintainance free	<b>√</b>
PU-foam filling	<b>✓</b>
white profile	<b>√</b>
multi-chambered PVC	<b>√</b>

### **GLAZING CROSS-SECTION**



PROFILE CROSS-SECTION:

# **AVAILABLE SIZES**

size symbol	01P	02P	12P	03P	04P	05P	06P	07P	08P	09P	10P	11P
size symbol window size: width x height [cm]	60x60	60x90	60x120	70x70	80x80	90x90	90x120	100x100	100x150	120x120	140x140	120x220
PGM A1	Х	Х	Х	Х	Х	Х	Х	Х	Х	Х		